



- Universal AC input / Full range
- Built-in active PFC function, PF>0.95
- High efficiency up to 89%
- Withstand 300VAC surge input for 5 seconds
- Protections: Short circuit / Overload / Over voltage / Over temperature
- Cooling by free air convection
- Built-in constant current limiting circuit
- 1U low profile 38mm
- Built-in remote ON-OFF control
- Standby 5V@0.3A
- Built-in remote sense function
- No load power consumption<0.5W (Note.6)
- 5 years warranty



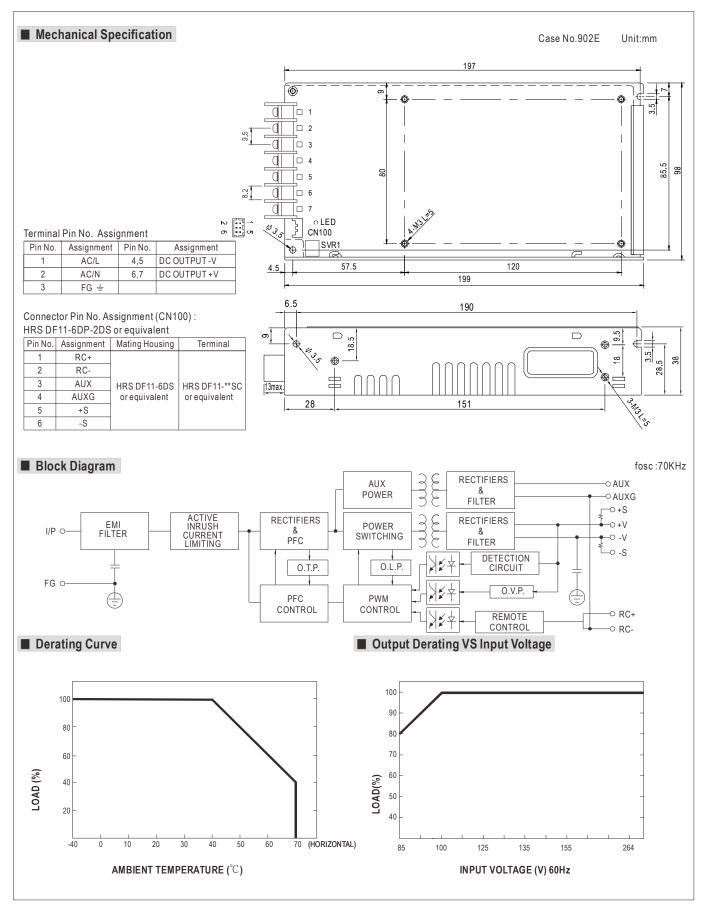




SPECIFICATION

MODEL		HRPG-200-3.3	HRPG-200-5	HRPG-200-7.5	HRPG-200-12	HRPG-200-15	HRPG-200-24	HRPG-200-36	HRPG-200-48		
	DC VOLTAGE	3.3V	5V	7.5V	12V	15V	24V	36V	48V		
ОИТРИТ	RATED CURRENT	40A	35A	26.7A	16.7A	13.4A	8.4A	5.7A	4.3A		
	CURRENT RANGE	0 ~ 40A	0 ~ 35A	0 ~ 26.7A	0 ~ 16.7A	0 ~ 13.4A	0 ~ 8.4A	0 ~ 5.7A	0 ~ 4.3A		
	RATED POWER	132W	175W	200.3W	200.4W	201W	201.6W	205.2W	206.4W		
	RIPPLE & NOISE (max.) Note.2		90mVp-p	100mVp-p	120mVp-p	150mVp-p	150mVp-p	250mVp-p	250mVp-p		
	VOLTAGE ADJ. RANGE	2.8 ~ 3.8V	4.3 ~ 5.8V	6.8 ~ 9V	10.2 ~ 13.8V	13.5 ~ 18V	21.6 ~ 28.8V	28.8 ~ 39.6V	40.8 ~ 55.2V		
	VOLTAGE TOLERANCE Note.3		±2.0%	±2.0%	±1.0%	±1.0%	±1.0%	±1.0%	±1.0%		
	LINE REGULATION	±0.5%	±0.5%	±0.5%	±0.3%	±0.3%	±0.2%	±0.2%	±0.2%		
	LOAD REGULATION	±1.5%	±1.0%	±1.0%	±0.5%	±0.5%	±0.5%	±0.5%	±0.5%		
	SETUP, RISE TIME	1000ms, 50ms		500ms, 50ms/11			- 515 //				
	HOLD UP TIME (Typ.)	16ms/230VAC 16ms/115VAC at full load									
		85 ~ 264VAC 120 ~ 370VDC									
	FREQUENCY RANGE	47 ~ 63Hz									
	POWER FACTOR (Typ.)	PF>0.95/230VAC PF>0.99/115VAC at full load									
INPUT	EFFICIENCY (Typ.)	80%	84%	86%	88%	88%	88%	89%	89%		
INI OT	AC CURRENT (Typ.)	2.1A/115VAC	1.1A/230VA			1 0070		1 22 //2			
	INRUSH CURRENT (Typ.)	35A/115VAC 70A/230VAC									
	LEAKAGE CURRENT	<1.2mA / 240V/	<1.2mA/240VAC								
PROTECTION	OVERLOAD	105 ~ 135% rat	ed output powe	r							
		Protection type: Constant current limiting, recovers automatically after fault condition is removed									
	OVER VOLTAGE	3.96 ~ 4.62V	6 ~ 7V	9.4 ~ 10.9V	14.4 ~ 16.8V	18.8 ~ 21.8V	30 ~ 34.8V	41.4 ~ 48.6V	57.6 ~ 67.2V		
		Protection type	: Shut down o/p	voltage, re-pov	ver on to recove	r			I.		
	OVER TEMPERATURE	Shut down o/p voltage, recovers automatically after temperature goes down									
FUNCTION	5V STANDBY	5VSB: 5V@0.3A; tolerance ±5%, ripple: 50mVp-p(max.)									
	REMOTE CONTROL	RC+/RC-: 4~10V or open = power on; 0~0.8V or short = power off									
ENVIRONMENT	WORKING TEMP.	-40 ~ +70°C (Refer to "Derating Curve")									
	WORKING HUMIDITY	20 ~ 90% RH non-condensing									
	STORAGE TEMP., HUMIDITY	-40 ~ +85°C, 10 ~ 95% RH									
	TEMP. COEFFICIENT	±0.03%/°C (0~50°C~									
	VIBRATION	10 ~ 500Hz, 5G 10min./1cycle, 60min. each along X, Y, Z axes									
	SAFETY STANDARDS	UL60950-1, TUV EN60950-1 approved									
SAFETY &	WITHSTAND VOLTAGE I/P-O/P:3KVAC I/P-FG:2KVAC O/P-FG:0.5KVAC										
EMC	ISOLATION RESISTANCE	I/P-O/P, I/P-FG, O/P-FG:100M Ohms / 500VDC / 25°C / 70% RH									
(Note 4)	EMC EMISSION	Compliance to EN55022 (CISPR22) Class B, EN61000-3-2,-3									
	EMC IMMUNITY	Compliance to EN61000-4-2,3,4,5,6,8,11, EN55024, heavy industry level, criteria A									
OTHERS	MTBF	189.1K hrs min. MIL-HDBK-217F (25℃)									
	DIMENSION	199*98*38mm	(L*W*H)								
	PACKING	0.77Kg; 18pcs/	14.9Kg/0.9CUFT	-							
NOTE	Ripple & noise are measure Tolerance : includes set up The power supply is consid EMC directives. For guidan (as available on http://www. Derating may be needed ur	Illy mentioned are measured at 230VAC input, rated load and 25°C of ambient temperature. ed at 20MHz of bandwidth by using a 12" twisted pair-wire terminated with a 0.1uf & 47uf parallel capacitor. tolerance, line regulation and load regulation. ered a component which will be installed into a final equipment. The final equipment must be re-confirmed that it still meets ce on how to perform these EMC tests, please refer to EMI testing of component power supplies. meanwell.com) nder low input voltages. Please check the derating curve for more details. n<0.5W when RC+ & RC- (CN100 pin1,2) 0 ~ 0.8V or short.									







■ Function Description of CN100

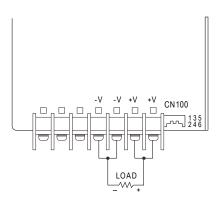
Pin No.	Function	Description
1	RC+	Turns the output on and off by electrical or dry contact between pin 2 (RC-). Short: Power OFF, Open: Power ON.
2	RC-	Remote control ground.
3	AUX	Auxiliary voltage output, 4.75~5.25V, reference to pin 4(AUXG). The maximum load current is 0.3A. This output is not controlled by the "remote ON/OFF control".
4	AUXG	Auxiliary voltage output ground. The signal return is isolated from the output terminals (+V & -V).
5		Positive sensing. The +S signal should be connected to the positive terminal of the load. The +S and -S leads should be twisted in pair to minimize noise pick-up effect. The maximum line drop compensation is 0.5V.
6		Negative sensing. The -S signal should be connected to the negative terminal of the load. The -S and +S leads should be twisted in pair to minimize noise pick-up effect. The maximum line drop compensation is 0.5V.

■ Function Manual

1.Remote Control

The PSU can be turned ON/OFF by using the "Remote ON/OFF" function $% \left(\frac{1}{2}\right) =\frac{1}{2}\left(\frac{1}{2}\right) =\frac{1}{2}\left$

Between RC-(pin2) and RC+(pin1)	Output Status		
SW ON (Short)	OFF		
SW OFF (Open)	ON		



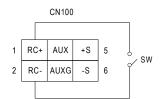


Fig 1.1

2.Remote Sense

The remote sensing compensates voltage drop on the load wiring up to 0.5 V.

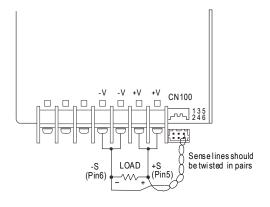




Fig 2.1

Mouser Electronics

Authorized Distributor

Click to View Pricing, Inventory, Delivery & Lifecycle Information:

Mean Well:

<u>HRPG-200-12</u> <u>HRPG-200-15</u> <u>HRPG-200-24</u> <u>HRPG-200-3.3</u> <u>HRPG-200-36</u> <u>HRPG-200-48</u> <u>HRPG-200-5</u> <u>HRPG-200-5</u> <u>HRPG-200-7.5</u>